DALI PIR Motion Sensor with Bluetooth® 5.0 SIG Mesh

HCD049/BT (High-bay)

DALI/DALI-2 Bolt-on/Batten-fit PIR Sensor

Product Description

HCD049/BT is a Bluetooth DALI high-bay PIR motion sensor, with capability of up to 15m installation height. HCD049/BT has a daylight sensor built-in, and is specifically designed for mounting onto a batten style luminaire. It is also designed for professional lighting manufactures who would like to incorporate wireless control into their luminaires. HCD049/BT is suitable for any typical indoor applications such as office, classroom, car park, warehouse and other commercial/industrial areas. With Bluetooth wireless mesh networking, it makes communication much easier without any hardwiring, which eventually adds values to luminaires and saves costs for projects. Meanwhile, simple device setup and commissioning can be done via **Maalmesh*** app.





App Features

G Quick setup mode & advanced setup mode

Web app/platform for project deployment & data analysis

Koolmesh Pro app on iPad for on-site configuration

Floorplan feature to simplify project planning

39 One-key device replacement

Device social relations check

F Staircase function (primary & secondary)

Remote control via gateway support HBGW01

(Heat map

Dynamic daylight harvest auto-adaptation

Grouping luminaires via mesh network

Scenes

Dusk/Dawn photocell (Twilight function)

Tri-level control

Daylight harvest

Circadian rhythm (Human centric lighting)

Detailed motion sensor settings

Schedule Schedule

- Astro timer (sunrise and sunset)

Power-on status (memory against power loss)

The Commissioning ()

■ Bulk commissioning (copy and paste settings)

Different permission levels via authority management

Network sharing via QR code or keycode

Compatible with EnOcean BLE switches

(a) Interoperability with Hytronik Bluetooth product portfolio

Internet-of-Things (IoT) featured

Device firmware update over-the-air (OTA)

Continuous development in progress...

Hardware Features


24mA DALI Broadcast output

IP IP65

Fixing washers accessory

岌 High-bay (up to 15m height)

(5) 5-year warranty





Subject to change without notice.

Edition: 25 July 2024

Ver. AO Page 1/4

Technical Specifications

Bluetooth Transceiver	
Operation frequency	2.4 GHz - 2.483 GHz
Transmission power	4 dBm
Range (Typical indoor)	10~30m
Protocol	₿Bluetooth ® 5.0 SIG Mesh

Input & Output Characteristics		
Operating voltage	220 ~ 240VAC 50/60Hz	
Stand-by power	0.5W	
Output	l guaranteed: 24mA l max: 30mA U rated: 16VDC	
Warming-up	20s	
Sensitivity	10% / 30% / 50% / 75% / 100	

Environment	
Operation temperature	Ta: -20°C ~ +50°C
IP rating	IP65

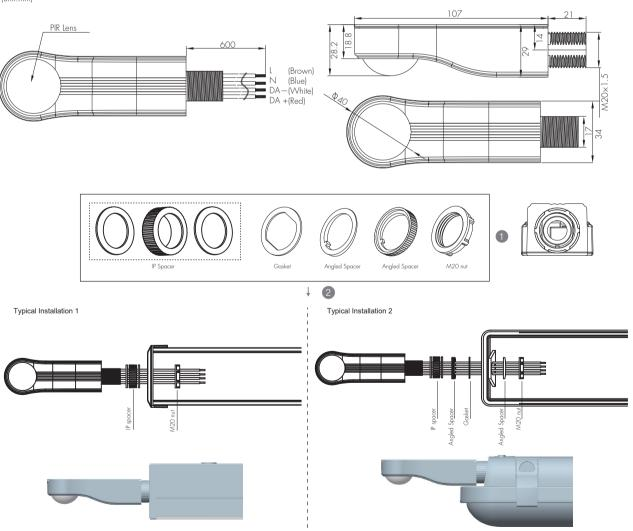
Sensor Data		
Sensor principle	PIR detection	
Detection range*	Max installation height: Max detection range:	15m (forklift) 12m (single person) 16m (diameter)
Detection angle	360	0

* The detection range is heavily influenced by sensor placement (angle) and different walking paces. It may be reduced under certain conditions.

Safety & EMC	
EMC standard (EMC)	EN55015, EN61547 EN61000-3-2/-3-3
Safety standard (LVD)	EN61347-1, EN61347-2-11
RED	EN300328, EN301489-1 EN301489-1 <i>7</i>
Certification	enec, ce , emc, lvd, rcm

Mechanical Structure & Dimensions

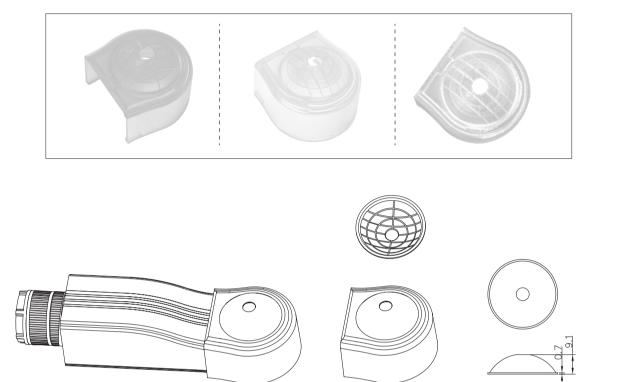
(unit:mm)



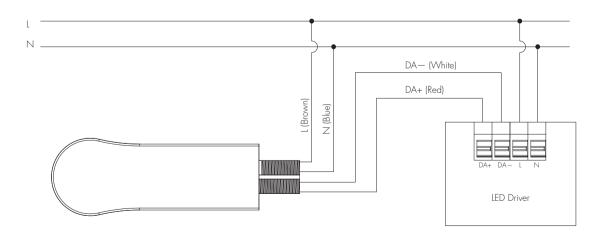
Subject to change without notice. Edition: 25 July 2024 Ver. AO Page 2/4

Shielding Accessory

For the application of limited coverage areas (hallways), the line pattern of the shielding accessory can be freely removed by cutting to achieve a different range of shielding induction, for example, rectangular detection and semi-sphere detection. The portable design also provides an easy installation, which only needs to buckle the shielding accessory onto the lens.



Wiring Diagram



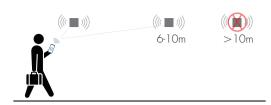
1. 200 metres (total) max. for $1 \, \text{mm}^2$ CSA (Ta = $50 \, ^{\circ}\text{C}$)

2. 300 metres (total) max. for $1.5 \text{mm}^2 \text{ CSA}$ (Ta = $50 ^{\circ}\text{C}$)

Subject to change without notice. Edition: 25 July 2024 Ver. AO Page 3/4

Placement Guide and Typical Range

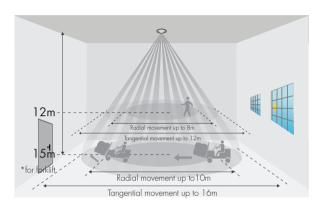
Smart Phone to Device Range



The smart device with the App installed will have a typical range of 10m, but varies from device to device. During commissioning, the installer will need to be in range of the devices when searching for devices to add to the network.

Once the devices have been added to the network via the App, the devices will start communicating within the wireless mesh. This means that once the network is complete, all devices are accessible from the smart device when in a 20m range of a single point.

Detection Pattern



*The detection patterns are based upon 5km/h movement speed.

Additional Information / Documents

- 1. To learn more about detailed product features/functions, please refer to www.hytronik.com/download ->knowledge ->Introduction of App Scenes and Product Functions
- 2. Regarding precautions for Bluetooth product installation and operation, please kindly refer to www.hytronik.com/download ->knowledge ->Bluetooth Products Precautions for Product Installation and Operation
- 3. Regarding precautions for PIR sensor installation and operation, please kindly refer to www.hytronik.com/download ->knowledge ->PIR Sensors Precautions for Product Installation and Operation
- 4. Data sheet is subject to change without notice. Please always refer to the most recent release on www.hytronik.com/products/bluetooth technology ->Bluetooth Sensors
- Regarding Hytronik standard guarantee policy, please refer to www.hytronik.com/download->knowledge ->Hytronik Standard Guarantee Policy

Subject to change without notice. Edition: 25 July 2024 Ver. AO Page 4/4