IP65 Dual Sense Sensor with Bluetooth 5.0 SIG Mesh

HIM98/UH (High Bay)

HF & PIR, Tri-level control & Daylight harvest, 0/1-10V Dimmable

Product Description

HIM98/UH is a Bluetooth O/1-10V high-bay Dual-sense (Microwave+ PIR) motion sensor, with a capability of up to 21m installation height. It is designed with a robust IP65 structure and 3 different installation methods that can be chosen. Bluetooth wireless mesh networking makes communication much easier without any hardwiring, which eventually adds value to luminaires and saves project costs. Meanwhile, simple device setup and commissioning can be done via **Manimesh**® app.





App Features

G Quick setup mode & advanced setup mode



Daylight harvest

Circadian rhythm (Human centric lighting)

Floorplan feature to simplify project planning

Web app/platform for dedicated project management

Koolmesh Pro iPad version for on-site configuration

Grouping luminaires via mesh network

Scenes

Detailed motion sensor settings

Dusk/Dawn photocell (Twilight function)

Schedule to run scenes based on time and date

Astro timer (sunrise and sunset)

F Staircase function (primary & secondary)

Internet-of-Things (IoT) featured

Poevice firmware update over-the-air (OTA)

X Device social relations check

Bulk commissioning (copy and paste settings)

Dynamic daylight harvest auto-adaptation

Power-on status (memory against power loss)

The commissioning

P Different permission levels via authority management

Network sharing via QR code or keycode

Remote control via gateway support HBGW01

(a) Interoperability with Hytronik Bluetooth product portfolio

Compatible with EnOcean BLE switches

Continuous development in progress...

Hardware Features

© 0/1-10V dimming control method




- ${\sf HF}$ only
- PIR only
- HF + PIR
- HF / PIR

3 installation methods

IP 1P65 design

High-bay (up to 21m height)

5 5-year warranty





Technical Data

Input Characteristics

Model No.	
Mains voltage	220-240VAC 50/60Hz
Stand-by power	<1.5W
Load ratings:	
Capacitive	800VA
Resistive	1000W
Warming-up	20s

Safety and EMC

EMC standard (EMC)	EN55015, EN61000-3-2/-3-3
Safety standard (LVD)	EN60669-1, EN60669-2-1
Radio Equipment (RED)	EN300440, EN301489-1/-17/-3, EN300328, EN50663
Certification	UKCA, CE , RED, RCM

Sensor Data

Model No.	
Sensor principle	High Frequency (microwave), PIR
Operation frequency	5.8GHz +/-75MHz (HF)
Transmission power	<0.2mW (HF)
Sensor mode	4 modes: PIR, HF, PIR+HF, PIR/HF
Detection range	Max installation height: HF: \emptyset = 15m (forklift)/12m (human) PIR: 21m Max detection range: HF: \emptyset = 24m (forklift)/20m (human) PIR: \emptyset = 26m
Detection angle	360°

Environment

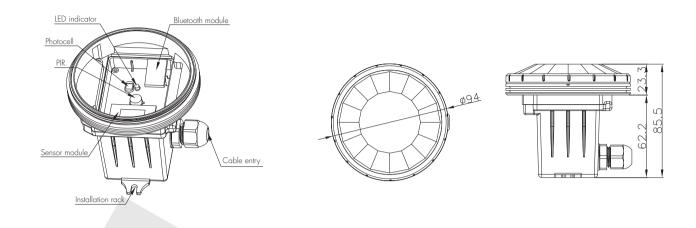
Operation temperature	Ta: -20°C ~ +50°C
IP rating	IP65

Subject to change without notice. Edition: 06 Jun. 2024 Ver. Draft Page 2/7

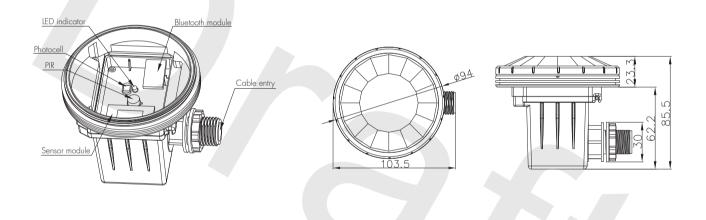
Mechanical Structures and Installations

For more details, please refer to user manual.

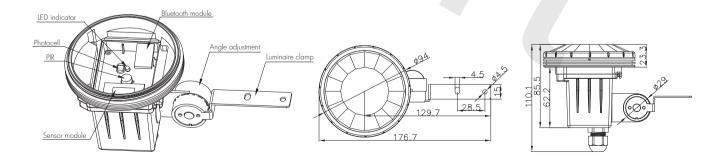
A. Ceiling mount (HIM98/UH-A)



B. Screw to the Luminaire by condui (HIM98/UH-B)



C. Attach to the shade by clamp (HIM98/UH-C)



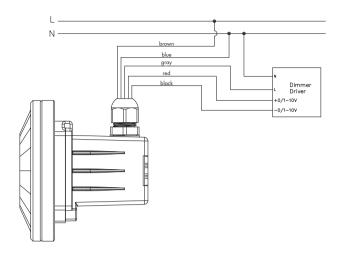
Note: We recommend the mounting distance between sensor to sensor should be more than 2m to prevent sensors from false-triggering.

Edition: 06 Jun. 2024

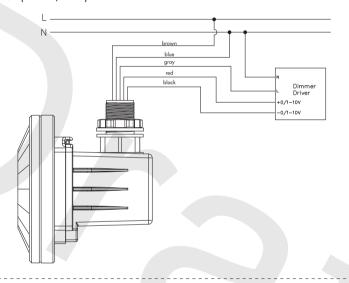
Wiring Diagram

----This product should be installed by a qualified electrician.

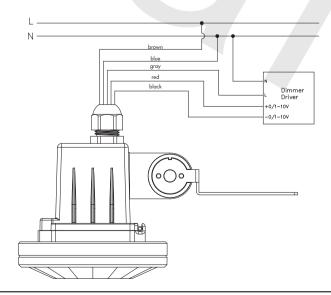
A. Ceiling mount (HIM98/UH-A)



B. Screw to the Luminaire by conduit (HIM98/UH-B)



C. Attach to the shade by clamp (HIM984/UH-C)

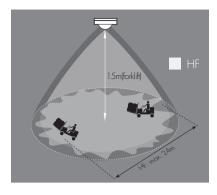


Subject to change without notice.

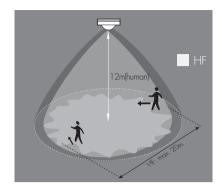
Edition: 06 Jun. 2024

Detection Pattern

a. High Frequency (microwave)



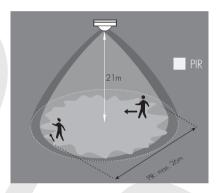




Human

b. PIR

*When relative humidity < 65%, storage temperature < 25 °C



Dual Sense Introduction

It's commonly known Microwave and Infrared are main detecting technologies in lighting controls. Both have the advantage and disadvantage for industrial applications.

Advantage

- * sensitive to minor motion.
- * sensitive to radial movement.
- * can be reflected by objects hence covering big detection area
- * resilient to heat source, smoke and and air conditioner.

Disadvantage

- * penetrates walls, picks up motions outside of the office area;
- * back wave detection, false trigger by motions at the back.
- * can be false triggered by ventilation fans, water pipe, elevators etc. in industrial application.

Advantage



- * no penetration, confined detection area.
- * sensitive to tangential movement.
- * resilient to motion object which has no heat radiation.

Disadvantage

* can be false triggered by air conditioner, smoke and other heat sources.

The remedy is to create Dual Sense by combining both technologies to make use of the advantage and bypass the disadvantage.

4 optional detection modes selectable:

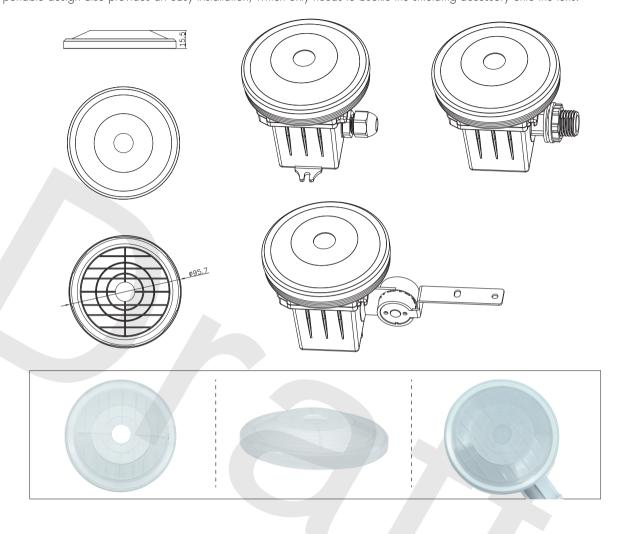
- * HF: Microwave only
- * PIR: PIR mode only
- * HF+PIR: both PIR and microwave mode, to decrease the detection capability and detection area. Only when both detections are activated, the motion is considered valid. This is to prevent the sensor from false trigger by heat source, air conditioner, ventilation fans, water pipe and elevators etc...
- * HF/PIR: either PIR or microwave mode, to increase the detection capability and detection area;

Subject to change without notice.

Edition: 06 Jun. 2024

Shielding Accessory

For the application of limited coverage areas (hallways), the line pattern of the shielding accessory can be freely removed by cutting to achieve a different range of shielding induction, for example, rectangular detection and semi-sphere detection. The portable design also provides an easy installation, which only needs to buckle the shielding accessory onto the lens.



Smart Phone to Device Range



The smart device with the App installed will have a typical range of 10m, but varies from device to device. During commissioning, the installer will need to be in range of the devices when searching for devices to add to the network.

Once the devices have been added to the network via the App, the devices will start communicating within the wireless mesh. This means that once the network is complete, all devices are accessible from the smart device when in a 20m range of a single point.

Edition: 06 Jun. 2024 Subject to change without notice. Ver. Draft Page 6/7

Additional Information / Documents

- 1. To learn more about detailed product features/functions, please refer to www.hytronik.com/download ->knowledge ->Introduction of App Scenes and Product Functions
- 2. Regarding precautions for Bluetooth product installation and operation, please kindly refer to www.hytronik.com/download ->knowledge ->Bluetooth Products Precautions for Product Installation and Operation
- 3. Regarding precautions for microwave sensor installation and operation, please kindly refer to www.hytronik.com/download ->knowledge ->Microwave Sensors Precautions for Product Installation and Operation
- 4. Regarding precautions for PIR sensor installation and operation, please kindly refer to www.hytronik.com/download ->knowledge ->PIR Sensors Precautions for Product Installation and Operation
- 5. Data sheet is subject to change without notice. Please always refer to the most recent release on www.hytronik.com/products/bluetooth technology ->Bluetooth Sensors
- 6. Regarding Hytronik standard guarantee policy, please refer to www.hytronik.com/download->knowledge ->Hytronik Standard Guarantee Policy

Subject to change without notice. Edition: 06 Jun. 2024 Ver. Draft Page 7/7