#### IP65 HF Zhaga book 18 Standard Motion Sensor with **Bluetooth**<sup>®</sup>5.0 SIG Mesh

## SAM15V/BLE 0 -10V Output

## Product Description

SAM15V/BLE is a Bluetooth HF motion sensor with 0 -10V output and compatible with the Zhaga book 18 standard. It is designed with a robust IP65 structure and the capability can be up to 15m installation height, which is ideal for the typical outdoor lamp (such as a streetlight). SAM15V/BLE is embedded with a Bluetooth module to achieve dimming control and colour tuning. The Bluetooth wireless mesh networking makes communication much easier without any hardwiring, which eventually adds value to luminaires and saves costs for projects. Meanwhile, simple device setup and commissioning can be done via **Kaalmesth**<sup>®</sup> app.

## App Features

- 𝒪 Quick setup mode & advanced setup mode
- Tri-level control
- Daylight harvest
- Č Circadian rhythm (Human centric lighting)
- 🖳 Floorplan feature to simplify project planning
- Web app/platform for dedicated project management
- Koolmesh Pro iPad version for on-site configuration
- Grouping luminaires via mesh network
- Scenes
- 👯 Detailed motion sensor settings
- Dusk/Dawn photocell (Twilight function)
- Push switch configuration
- Schedule to run scenes based on time and date
- Astro timer (sunrise and sunset)
- Staircase function (primary & secondary)
- Internet-of-Things (IoT) featured
- Device firmware update over-the-air (OTA)
- Device social relations check
- E¢ Bulk commissioning (copy and paste settings)
- Dynamic daylight harvest auto-adaptation
- Power-on status (memory against power loss)
- ✤ Offline commissioning
- P Different permission levels via authority management
- Network sharing via QR code or keycode
- G€ Remote control via gateway support HBGW01
- (a) Interoperability with Hytronik Bluetooth product portfolio
- Compatible with EnOcean BLE switches
- Scontinuous development in progress...



- 🚔 Zhaga Book 18 standard
- 0 10V dimming control
- IP IP65 design
- Robust HF antenna design wireless interference
- High-bay (up to 15m height)
- 5-year warranty



Subject to change without notice.



HYTRONIK

₿ ( € ▲ IP65



# Technical Specifications

Bluetooth Transceiver	
Operation frequency	2.4 GHz - 2.483 GHz
Transmission power	4 dBm
Range (Typical indoor)	10~30m
Protocol	₿Bluetooth® 5.0 SIG Mesh

Input & Output Characteristics				
Operating voltage	12 - 36 VDC			
Stand-by power	<0.5W			
Quiescent current	30mA			
Output voltage	0-10V			

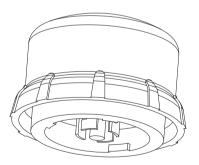
Environment	
Operation temperature	Ta: -20°C ~ +50°C
Storage temperature	-35°C ~ +55°C
Relative humidity	20 ~ 90%
IP rating	IP65
Insulation	Class II

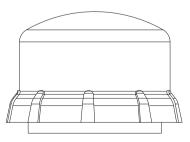
Sensor Data				
Sensor principle	High Frequency (microwave)			
Detection range*	Max installation height: Max detection range:	15m (forklift) 12m (single person) 14m (diameter)		
Detection angle	360	°		

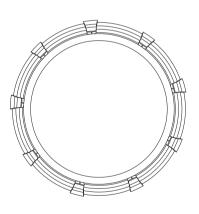
\* The detection range is heavily influenced by sensor placement (angle) and different walking paces. It may be reduced under certain conditions.

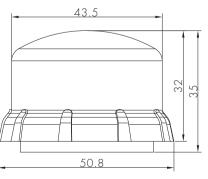
Safety & EMC	
EMC standard (EMC)	EN61547
Safety standard (LVD)	EN61347-1 EN61347-2-11
Certification	CE , UKCA
RED	EN300440,EN300328, EN301489-1/-3/-17EN50663
Compliance	RoHs, Reach

# Mechanical Structure & Dimensions







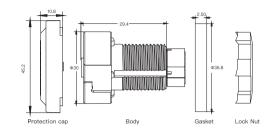


#### Receptacle Accessory

The HA18SKT receptacle is designed to be compatible with the SAM15 and HIR15 series products. It provides a Zhaga Book 18 standard interface, suitable for roadway lighting, area lighting, and occupancy lighting applications.

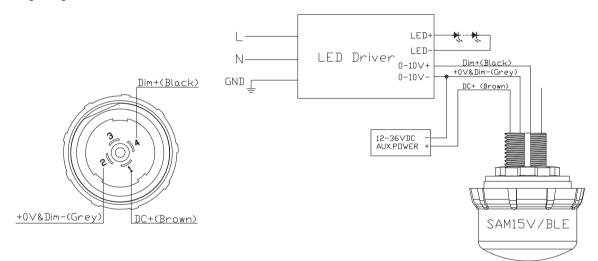
#### Mechanical Structure & Dimensions



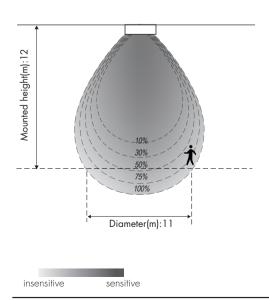


For more details, please refer to https://hytronik.com/product/ha18skt Note: HA18SKT not included in the package.

### Wiring Diagram



#### **Detection Range**



	Sensitivity					
Height (m)	100%	75%	50%	30%	10%	
	Diameter (Ø:m)					
12	11	9	6	none	none	
8	12	10	6	2	none	
5	13	11	7	5	2	
3	14	12	8	6	5	

The data above is tested under following conditions:

- Single person walking;
- Sensor not connected to any driver that may have soft-on period;
- Testing temperature Ta = 20°C;
- The sensor detection area shown in this table is relevant for an empty space. In areas with hard surfaces such as metal racking and/or glass corridors then the detection range can be extended from these internal reflections by up to 30%.

Subject to change without notice.

#### Placement Guide and Typical Range

#### Smart Phone to Device Range



The smart device with the App installed will have a typical range of 10m, but varies from device to device. During commissioning, the installer will need to be in range of the devices when searching for devices to add to the network.

Once the devices have been added to the network via the App, the devices will start communicating within the wireless mesh. This means that once the network is complete, all devices are accessible from the smart device when in a 20m range of a single point.

#### Robust HF Sensors Design - Anti-interference Technology



Hytronik's microwave motion sensor uses 5.8GHz high frequency (HF) antenna in the product design. With the increasing density of wireless environments such as 5G GSM tower and 5G Wi-Fi coverage, this has created extra challenges for sensor's operation because the air is shared by all kinds of wireless signals, and transmissions from any device at the similar frequency could potentially cause interference. The effects of interference which can be noticed by users are usually false triggering of sensors (turning on/off erratically), or lights staying on even after hold time etc.

To get around such tough environment, Hytronik has developed a new series of robust HF modules, designed to be loaded with our own special sophiscated software algorithms. These robust HF modules can withstand different types of wireless interferences in the real application. We believe this is the ultimate solution towards demanding installation environments in the future.



# Additional Information / Documents

- To learn more about detailed product features/functions, please refer to www.hytronik.com/download ->knowledge ->Introduction of App Scenes and Product Functions
- 2. Regarding precautions for Bluetooth product installation and operation, please kindly refer to www.hytronik.com/download ->knowledge ->Bluetooth Products - Precautions for Product Installation and Operation
- 3. Regarding precautions for microwave sensor installation and operation, please kindly refer to www.hytronik.com/download ->knowledge ->Microwave Sensors - Precautions for Product Installation and Operation
- 4. Data sheet is subject to change without notice. Please always refer to the most recent release on www.hytronik.com/products/bluetooth technology ->Bluetooth Sensors
- 5. Regarding Hytronik standard guarantee policy, please refer to www.hytronik.com/download->knowledge ->Hytronik Standard Guarantee Policy