0-10V Output

Product Description

HIR15V/BLE is a Bluetooth PIR motion sensor with 0-10V output and compatible with the Zhaga book 18 standard. It is designed with a robust IP65 structure and the capability can be up to 12m installation height, which is ideal for the typical outdoor lamp (such as a streetlight). HIR15V/BLE is embedded with a Bluetooth module to achieve dimming control and colour tuning. The Bluetooth wireless mesh networking makes communication much easier without any hardwiring, which eventually adds value to luminaires and saves costs for projects. Meanwhile, simple device setup and commissioning can be done via **Manimessin** app.





App Features

G Quick setup mode & advanced setup mode

Tri-level control

Daylight harvest

Circadian rhythm (Human centric lighting)

Floorplan feature to simplify project planning

Web app/platform for dedicated project management

Koolmesh Pro iPad version for on-site configuration

Grouping luminaires via mesh network

Scenes

Detailed motion sensor settings

Dusk/Dawn photocell (Twilight function)

Push switch configuration

Schedule to run scenes based on time and date

Astro timer (sunrise and sunset)

F Staircase function (primary & secondary)

Internet-of-Things (IoT) featured

Device firmware update over-the-air (OTA)

Device social relations check

Bulk commissioning (copy and paste settings)

Dynamic daylight harvest auto-adaptation

Power-on status (memory against power loss)

⋄ Offline commissioning

P Different permission levels via authority management

Network sharing via QR code or keycode

Remote control via gateway support HBGW01

(n) Interoperability with Hytronik Bluetooth product portfolio

Compatible with EnOcean BLE switches

Continuous development in progress...

Hardware Features

🖶 - Zhaga Book 18 standard

0 - 10V dimming control

IP 1P65 design

High-bay (up to 12m height)

5-year warranty



Technical Specifications

Bluetooth Transceiver	
Operation frequency	2.4 GHz - 2.483 GHz
Transmission power	4 dBm
Range (Typical indoor)	10~30m
Protocol	₿Bluetooth ® 5.0 SIG Mesh

Input & Output Characteristics	
Operating voltage	12 - 36 VDC
Stand-by power	<0.5W
Quiescent current	8~14mA
Output voltage	O-10V
Lux Range	0~1000 lux

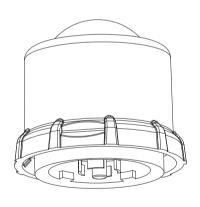
Environment	
Operation temperature	Ta: -20°C ~ +50°C
Storage temperature	-40°C ~ +70°C
Relative humidity	10 ~ 90%
IP rating	IP65
Insulation	Class II

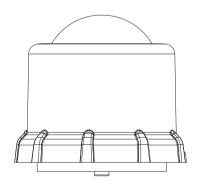
Sensor Data	
Sensor principle	PIR
Detection range*	Max installation height: 12m Max diameter: 20m
Detection angle	360°

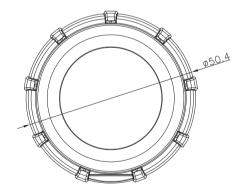
* The detection range is heavily influenced by sensor placement (angle) and different walking paces. It may be reduced under certain conditions.

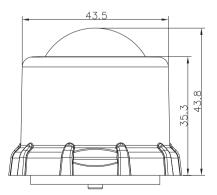
Safety & EMC	
EMC standard (EMC)	EN61547
Safety standard (LVD)	EN61347-1 EN61347-2-11
RED	EN300440,EN300328, EN301489-1/-3/-17EN50663
Certification	CE , UKCA

Mechanical Structure & Dimensions



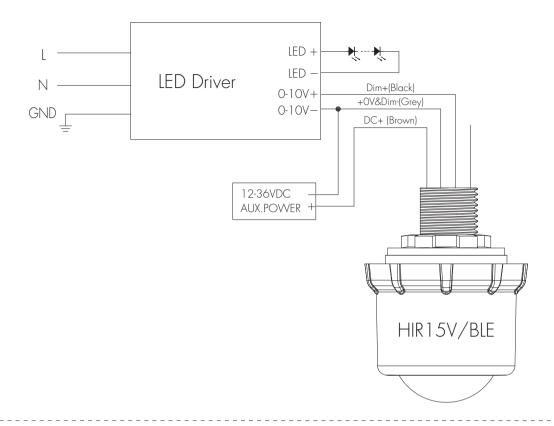






Subject to change without notice. Edition: 11 Jan. 2023 Ver. AO Page 2/4

Wiring Diagram

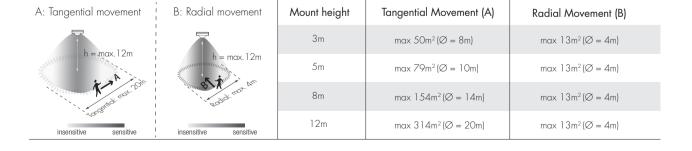


Detection Range

The data below is tested under following conditions:

- Single person walking;
- Sensor not connected to any driver that may have soft-on period;
- Testing temperature Ta = 30°C;
- The testing is conducted in an open and spacious indoor field, without noticeable obstacles or influences that may affect PIR performances.

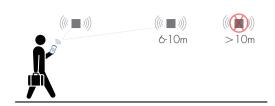




Subject to change without notice. Edition: 11 Jan. 2023 Ver. AO Page 3/4

Placement Guide and Typical Range

Smart Phone to Device Range



The smart device with the App installed will have a typical range of 10m, but varies from device to device. During commissioning, the installer will need to be in range of the devices when searching for devices to add to the network.

Once the devices have been added to the network via the App, the devices will start communicating within the wireless mesh. This means that once the network is complete, all devices are accessible from the smart device when in a 20m range of a single point.

Additional Information / Documents

- 1. To learn more about detailed product features/functions, please refer to www.hytronik.com/download ->knowledge ->Introduction of App Scenes and Product Functions
- 2. Regarding precautions for Bluetooth product installation and operation, please kindly refer to www.hytronik.com/download ->knowledge ->Bluetooth Products Precautions for Product Installation and Operation
- 3. Regarding precautions for PIR Sensors installation and operation, please kindly refer to www.hytronik.com/download ->knowledge ->PIR Sensors Precautions for Product Installation and Operation
- 4. Data sheet is subject to change without notice. Please always refer to the most recent release on www.hytronik.com/products/bluetooth technology ->Bluetooth Sensors
- Regarding Hytronik standard guarantee policy, please refer to www.hytronik.com/download->knowledge ->Hytronik Standard Guarantee Policy

Subject to change without notice. Edition: 11 Jan. 2023 Ver. AO Page 4/4